

Asian Journal of Soil Science and Plant Nutrition

Volume 9, Issue 4, Page 95-103, 2023; Article no.AJSSPN.105343 ISSN: 2456-9682

# The Role of Zeolite and NPK Fertilizer on Maize (*Zea mays* L.) Growth in Inceptisol, Southern Solok District

Syafrul Affendi <sup>a</sup>, Jamilah <sup>a\*</sup>, Isril Berd <sup>b</sup>, Sunadi <sup>a</sup>, Widodo Haryoko <sup>a</sup>, Zulman Harja Utama <sup>a</sup> and Prima Novia <sup>c</sup>

<sup>a</sup> Faculty of Agriculture, Tamansiswa University, West Sumatera, JI. Tamansiswa No. 9, Padang, Indonesia.

<sup>b</sup> Gunadarma University, Jakarta, Jalan Margonda Raya No. 100, Pondok Cina, Depok, Indonesia. <sup>c</sup> Ekasakti University, Jalan Veteran Dalam No.26B, Padang Pasir, Padang Barat, Padang Pasir, Padang Bar., Kota Padang, Sumatera Barat 25113, Indonesia.

### Authors' contributions

This work was carried out in collaboration among all authors. Author SA designed the study and did the research at field. He did the soil and plant analysis. Author Jamilah performed the statistical analysis, wrote the protocol and wrote the first draft of the manuscript. The others did support all need reference, managed the literature searches. All authors read and approved the final manuscript.

### Article Information

DOI: 10.9734/AJSSPN/2023/v9i4195

**Open Peer Review History:** 

This journal follows the Advanced Open Peer Review policy. Identity of the Reviewers, Editor(s) and additional Reviewers, peer review comments, different versions of the manuscript, comments of the editors, etc are available here: https://www.sdiarticle5.com/review-history/105343

> Received: 15/06/2023 Accepted: 21/08/2023 Published: 01/09/2023

Original Research Article

# ABSTRACT

The research objective was to determine the role of zeolite in increasing the efficiency of NPK fertilizer on the growth and yield of maize in Inceptisol Southern Solok. This research was conducted in July - November 2022, in Sangir District, Southern Solok Regency, West Sumatra with an elevation of 998 m above sea level, the soil type is Inceptisol, with a soil pH of 5.76, belonging to the slightly acidic. The experiment was arranged in a randomized block design with a

Asian J. Soil Sci. Plant Nutri., vol. 9, no. 4, pp. 95-103, 2023

<sup>\*</sup>Corresponding author: Email: jamilah@unitas-pdg.ac.id;

factorial arrangement of treatments in 2 treatment factors. The 1<sup>st</sup> factor was the dose of zeolite from 0, 100 and 200 kg ha<sup>-1</sup>, the 2<sup>nd</sup> factor was NPK fertilizer (15-15-15) with a dose of; 100, 200, and 300 kg ha<sup>-1</sup>, arranged in 3 blocks. The data obtained was analyzed using the F test with a significance level of 5%, and then using the DNMRT follow-up test with a significance level of 5%. The parameters; soil pH, plant height, leaf area index, weight of 100 maize kernels, moisture content of 14%; and yield per hectare. The data obtained were presented in the form of tables and figures, establishing the interaction relationship between the two treatments in the form of graphs. The resulted was giving 100 kg ha<sup>-1</sup> NPK was able to provide optimal NPK nutrient uptake, plant height and LAI at 54 DAP. The combination of 100 kg ha<sup>-1</sup> zeolite and 200 kg ha<sup>-1</sup> NPK provided optimal yields of dry shelled maize reaching 5.44 tonnes ha<sup>-1</sup>.

Keywords: NPK fertilzer; zeolite; maize; inceptisols.

### **1. INTRODUCTION**

Southern Solok is one of the maize centers in West Sumatra. This location is at an altitude of 350-430 meters above sea level. Its area reaches 359,013 ha, consisting of 150,532 ha protected forest area (41.93%) and 208,481 ha (58.07%) cultivation area. The landscape varies between lowlands, hills, and highlands which are a series of the Bukit Barisan mountains [1]. Location of research activities on Inceptisol. This soil type can be categorized as newly developing soil, due to the discovery of the B horizon, cambic. The cambic horizon is a newly formed B horizon as a result of the development of the soil. The fertility of Inceptisols is largely determined by the geology and parent material that makes up the soil. The Inceptisol of southern Solok has low to moderate fertility [2]. The farmers in Southern Solok Regency, West Sumatra, admitted that their vields of maize have reduced due to the difficulty in obtaining subsidized fertilizer during the planting season.

Southtern Solok Regency has abundant natural resources. Extensive land has been developed, making the agricultural and plantation sectors the largest contributor to the community's economy. The Gross Regional Domestic Product (GRDP) of the agricultural sector at constant prices is the highest in 2020 at 1,172,982.23 [3]. Based on the GRDP value in 2021 the agricultural sector was 1,212,848.70 and every year this agricultural sector has increased. However, in 2021 the agricultural sector in southern Solok will experience a decline. However, the agricultural sector is still the highest contributor or it can be said that the agricultural sector is the leading sector in South Solok Regency. South Solok maize yield was 95.210.56 tons, and this commodity was more dominant in South Solok than in West Sumatra [4].

However, the high maize production must also be balanced with high fertilizer availability. The problem was that the price of fertilizer had also increased significantly. Therefore, it is difficult for farmers to provide optimal fertilization for maize cultivation in Southern Solok. Several studies have proven that the use of zeolite as a soil amendment is considered to be able to use artificial fertilizers efficiently. [5] told that zeolites, due to their unique properties are a subject of an ongoing scientific research for applications as adsorbents and ion exchangers in numerous areas of agriculture and environmental protection. [6] determined that zeolites are great tools to help the farmer and agronomist cope with several issues, such as soil or water pollution, contamination by heavy metals, loss of nutrients, and loss of water-use efficiency (WUE) drylands. of These natural crystalline aluminosilicates are considered soil conditioners to improve soil chemical and physical properties, such as saturated hydraulic conductivity (Ks), infiltration rate, cation exchange capacity (CEC), and water-holding capacity (WHC). [4] demonstrated that 300 kg ha<sup>-1</sup> zeolite can reduce fertilizer use by around 20% P in paddy rice plants. The same thing applies to K fertilizer in Planosols such as in Jakenan. Zeolite plus which has been enriched with a number of nutrients gives better performance than zeolite without added nutrients. Application of zeolite plus high doses (5-10 tonnes ha-1) to increase soil CEC, in greenhouse conditions can give MPD yields of around 11.9 tonnes ha-1. Likewise (Arafat et al., 2016) established that applying zeolite 9.3 tonnes ha-1 with a combination of 150 kg ha-1 SP-36 fertilizer increased P fertilization efficiency by 65%. The use of 9.3 tonnes ha<sup>-1</sup> zeolite and 150 kg ha-1 SP-36 fertilizer showed an increase in plant height of 34.8%, an increase in plant wet weight of 95.7%; and an increase in plant dry weight by 98%. This increase showed that zeolite had an effect on increasing P uptake and growth of sweet maize. The research objective was to determine the role of zeolite in increasing the efficiency of NPK fertilizer on the growth and yield of maize in Inceptisol Southern Solok.

### 2. MATERIALS AND METHODS

This research was conducted in July - November 2022, in, Sangir District, Southern Solok Regency, with an elevation of 998 m above sea level, the soil type is Inceptisol, with a soil pH of 5.76, belonging to the slightly acidic category. The maize plants tested were the superior varieties of Pioneer P32 hybrids. [7] explained that P32 hybrid maize is maize that has upright stems, is strong and does not collapse easily. Yields reach 13.4 tonnes per hectare of dry shells, with a low moisture content that makes them resistant to cob rot. The P32 hybrid maize seeds are bright red in color and contain good protein, making them suitable for animal feed.

The experiment was arranged in a randomized block design with a factorial arrangement of treatments in 2 treatment factors. The 1st factor was the dose of zeolite (112.57 cmol kg<sup>-1</sup>, 51.71% SiO2; 9.49% water content), from 0.100 and 200 kg ha<sup>-1</sup>. The 2<sup>nd</sup> factor was NPK fertilizer (15-15-15) with a dose of; 100, 200, and 300 kg ha<sup>-1</sup>, arranged in 3 blocks. The NPK Fertilizer that was given was mixed first with the Zeolite which was applied entirely when the plants were 7 DAP. [8] recommended that the data obtained was analyzed using the F test with a significance level of 5%, and then using the DNMRT follow-up test with a significance level of 5%. The implementation of this research started with soil processing and preparation of seeds and fertilizers. The plots were arranged according to the experimental design with a size of 2 x 3 m in 27 experimental plots, with maize planted in a row legowo pattern (2:1) with spacing (50 cm x 20 cm), a plant population of 40 stems per plot. the maize seeds were treated using Ridhomil to prevent downy mildew, then planted 2 seeds per hole. one week later selected which maintained only 1 plant per planting point.

The NPK and zeolite fertilizers are given together with pre-application treatment, NPK and Zeolite fertilizers are stirred together and then aged for 6 hours to make effective use of the zeolite, and the maize plants are maintained until harvest. The test was carried out at the Central Horticulture Seed Center at the Southern Solok Regency Agriculture Office with a pH of 5.1. Observations include; plant height, maize leaf

area index, weight of 100 maize kernels, N. P. and K nutrient uptake of maize plants, and maize dry-shelled yield. Determination of N, P, and K nutrient absorption was carried out at the end of the vegetative phase of the maize plant by harvesting all the tops of the maize plant and then drying it in an oven at 70°C for 48 hours. The dried plants were then crushed using a grinder and then analyzed using the wet incineration method. P and K measurements used spectrophotometer while а the determination of N-total used the Kieldahl method [9]. Soil pH was determined with a pH meter electrode by setting a ratio of soil and water samples of 1:2.5. Soil chemical analysis was carried out as a preliminary by observing several nutrients and soil physical properties, following the instructions [10]. The data obtained were presented in the form of tables and figures, establishing the interaction relationship between the two treatments in the form of graphs.

# 3. RESULTS

### 3.1 Initial Soil Chemical Properties and Soil pH at Flower Primordial

The results of preliminary soil chemical analysis have been carried out to get an illustration that the fertility of the soil used for this study was low, this is indicated by a very low base saturation rate, even though the value of the soil cation exchange capacity was high. In Table 1, the results of the initial soil analysis are presented.

The soil base saturation was very low, indicating that the availability of nutrients in the form of basic cations is very low and results in plants experiencing deficiency of these elements. Some of the nutrients classified as bases have low availability, among others; Mg, K, Na, and Ca ions. All of these elements are cations which are important for plants to form vegetative, generative parts and activate several enzymes that play a role in biochemical reactions in plants. Because of these soil chemical conditions, it is important to apply fertilization and include the application of soil amendments such as zeollite. Especially for maize cultivation also requires sufficient availability of Ca and Mg. In addition, low P elements are also in the soil, requiring efforts to apply fertilizers containing P to be in accordance with plant needs. Element P in maize plants is needed to produce ATP which is useful as an energy reserve for plants to carry out metabolism so that plants can grow normally according to the age of the plant.

No	The elements	Unit	Results	Criteria*) <sup>*)</sup> (10)
1.	pH (H2O)		5,76	Rather acid
2.	pH (KCl)		5,63	
3.	Total-N	%	0,699	high
4.	P available (Bray 2)	ppm	4,683	row
5.	Exchangeable-K	cmol kg <sup>-1</sup>	0,308	low
6.	Exchangeable-Na	cmol kg <sup>-1</sup>	0,262	low
7.	Exchangeable-Ca	cmol kg <sup>-1</sup>	0,425	Very low
8.	Exchangeable-Mg	cmol kg <sup>-1</sup>	1,159	moderate
9.	CEC	cmol kg <sup>-1</sup>	31,20	high
10.	Base Saturation	%	6,904	Very low
11.	Organic-C	%	10,733	Very high
12.	C/Ň		15,355	, ,

 Table 1. Results of soil chemical analysis before planting in Sangir District, Southtern Solok

 Regency

Changes in soil pH due to flower primordial treatment are presented in Table 2. The application of NPK and Zeolite did not affect the soil pH. This is because the two materials applied to the soil do not significantly increase or decrease soil pH. The results indicated that analysis of NPK fertilizer, was actually rather acidic, with a pH range of 5-6. However, because NPK fertilizer was also accompanied with zeolite, the pH does not decrease significantly, because zeolite plays a role in increasing soil CEC so that it can absorb H<sup>+</sup> ions which will cause soil acidity.

### 3.2 The N, P and K Uptake of Maize Plants at 54 Days after Planting (DAP)

The application of Zeolite and NPK significantly interacted with the transport of N, P, and K nutrients in maize plants, presented in Table 3. If the maize plants receive 100 kg ha<sup>-1</sup> of NPK, then increasing the dose of Zeolite will significantly increase the uptake of N, P, and K of maize plants, but the higher the dose of Zeolite applied up to 300 kg ha<sup>-1</sup>, can reduce the absorption of N, P, and K nutrients from maize plants. Vice versa if the plants are given 0 kg ha<sup>-1</sup> Zeolite then with an increase in the dose of NPK from 100 to 200 kg ha<sup>-1</sup>, there will be an increase

in nutrient uptake of N, P, and K, but it was increased more up to 300 kg  $ha^{-1}$  there will be reduced in transport nutrients both N, P, and K.

# 3.3 Maize Plant Growth and Leaf Area Index

The interaction effect of NPK fertilizer and zeolite was not significant, and there was no effect of a single factor on the growth of maize. If you look at the growth of the maize, it is quite normal for the height of plant. The effect of Zeolite and NPK fertilizer did not significantly affect plant height. Likewise, the application of each Zeolite and NPK did not significantly affect plant height (Table 4 and Fig. 1). The correlation equation between the application of zeolite and fertilizer was very low, which means there is no relationship.

### 3.4 The Weight of 100 Seeds and the Yield of Dry Shelled Maize

The highest weight of 100 maize kernels reached 23.93 g, and produced the highest dry shelled production of 5.44 t ha<sup>-1</sup> from the 100 kg ha<sup>-1</sup> Zeolite treatment and 200 kg ha<sup>-1</sup> NPK (Table 5, Fig. 2). The tendency of a high 100

Zeolite dose	NPK Dose (kg ha <sup>-1</sup> )						
(kg ha⁻¹)	100	200	300	average			
0	5.86	5.76	5.80	5.81			
100	6.00	5.73	5.86	5.86			
200	5.83	5.76	6.00	5.86			
average	5.90	5.75	5.88				
CD (%)	9.53						

#### Table 2. Soil pH affected by Zeolite and NPK

Zeolite	N-uptak	e		P-uptake	e		K-uptake	e	
dose	NPK Dose (kg ha <sup>-1</sup> )								
(kg ha⁻¹)	100	200	300	100	200	300	100	200	300
					g plant <sup>-1</sup>	1			-
0	0.99Bc	1.94Aa	0.43Cb	0.51Bb	1.01Aa	0.26Ba	0.84Ab	0.37Bb	0.33Bb
100	2.74Aa	1.75Aa	0.57Bb	1.04Aa	0.71Aab	0.24Ba	2.12Aa	1.08Ba	0.34Cb
200	1.75Ab	1.09Ab	1.58ABa	0.83Aa	0.45Bb	0.56Ba	0.40Bb	0.17Bb	0.98Aa
CD (%)	18.14			17.08			18.90		

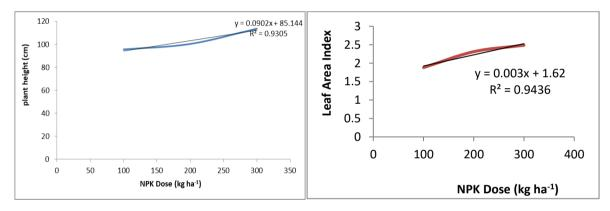
Table 3. Uptake N, P and K of maize plant at 54 dap affected by Zeolite and NPK

Numbers followed by the same uppercase letter in the same row and numbers followed by the same lowercase letter in the same column were not significantly different according to DNMRT 5% significance level

Table 4.	Effect of	Zeolite and	<b>NPK</b>	application	on	plant he	eiaht 8	DAP

Zeolite dose		Plant height (cm)	)	Leaf Area	Index		
(kg ha⁻¹)	NPK Dose (kg ha <sup>-1</sup> )						
	100	200	300	100	200	300	
0	92,17	102,75	98,75	1.797	2.573	2.241	
100	105,5	93,33	122,77	2.126	1.969	2.413	
200	89,08	104,97	119,33	1.718	2.392	2.805	
average	95.58B	100.33AB	113.62A	1.88 B	2.31 AB	2.49A	
CD (%)	13.80			16,54			

Numbers followed by the same uppercase letter in the same row and numbers followed by the same lowercase letter in the same column were not significantly different according to DNMRT 5% significance level



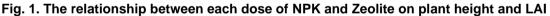


Table 5. Weight of 100 seeds and	vield of maize after giv	ing NPK and Zeolit
rable of freight of ree coode and	yiola of maizo altor giv	

Zeolite dose		100 seeds weight	(g)	Yie	Id of maize (tonr	nes ha <sup>-1</sup> )
(kg ha⁻¹)			se (kg ha <sup>-1</sup> )			
	100	200	300	100	200	300
0	22.15 Aa	18.02 Ab	18.44 Aa	3.75 Ba	4.85 Ab	3.67 Bc
100	15.93 Bb	23.93 Aa	18.89 Ba	3.94 Ba	5.44 Aa	4.36 Bb
200	17.20 Bb	20.56 ABab	22.39 Aa	3.60 Ba	4.36 ABb	5.07 Aa
CD (%)	18.95			6.66		

Numbers followed by the same uppercase letter in the same row and numbers followed by the same lowercase letter in the same column were not significantly different according to DNMRT 5% significance level

seed weight resulted in the seeds formed on the cobs being pithy so that they could affect the weight of maize. The effect of the application of zeolite is not always good on the weight of 100

maize kernels, because the dose of zeolite which is increased again results in a decrease in the weight of 100 kernels, which also results in a decrease in the yield of dry maize.

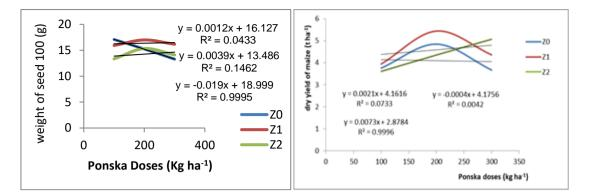


Fig. 2. The relationship between the application of NPK fertilizer and Zeolite on the weight of 100 maize's Kernels and on dry grain yield of maize

Explanation : Zeolite (Z) (kg ha<sup>-1</sup>) Z0 ( 0); Z1 (100); Z2 (200)

### 4. DISCUSSION

The results of preliminary soil chemical analysis showed that the fertility of Inceptisols in Southern Solok was in the low to moderate category, this was indicated by very low base saturation. The very low soil base saturation is due to the shallow exchangeable Ca content in the soil. whereas it has a high CEC (Table 1). The application of NPK 100 kg ha<sup>-1</sup> and Zeolite 100 kg ha-1 has an impact on a relatively high pH, but if the dose of NPK is increased too. There will be a decrease in soil pH, and it will return to normal if the soil is applied with 300 kg ha-1 NPK accompanied by 200 kg ha<sup>-1</sup> Zeolite (Table 2). The impact of a significant decrease in soil pH will usually disrupt the nutrient uptake of corn plants. However, the decrease in pH which is still > 5.7 allows for negligible interference with nutrient absorption. [11], have shown that nutrient P uptake of rice plants is also not affected by changes in pH. Likewise, previously [12] reported that higher doses of organic fertilizers were not linearly related to increased availability of nutrients N, P, and K.

The structure of the zeolite framework consists of tetrahedral units (AIO4)<sup>-5</sup> and (SiO4)<sup>-4</sup> which are bonded to each other via oxygen atoms to form zeolite pores. Silicon ions have a valence of 4, while aluminum has a valence of 3. This causes the zeolite structure to have an excess negative charge which is balanced by cations such as Fe and AI. Zeolites can convert unavailable P into available P by reducing the fixation power of P into Fe and AI cations, thereby increasing nutrient uptake in plants. According to [13] zeolite can increase P uptake by changing unavailable P

conditions to available P. Zeolite is not classified as a fertilizer, so the application of zeolite must be followed by the application of fertilizer with the right dose.

[6] explained that Zeolite indicates a silica polymorph or crystalline aluminosilicate based on several maize er-sharing TO4 tetrahedrals (T = usually silicon and aluminum) form-ing a threedimensional four-connected framework with regularly sized pores of molecular dimension. Zeolites are tectosilicates, hydrated crystalline aluminosilicates of alkaline and alkaline earth elements (cations). The siliceous zeolites are organophilic non-polar sorbents. while the aluminous ones are strong desiccants. Therefore, it has many roles in the nutrient availability of maize. [13] told that it is necessary to apply zeolite based on local environmental conditions, especially CEC owned by soil. The application of zeolite will greatly help increase nutrient availability if the soil CEC was low. [14] has also explained that zeolite plays a large role in suppressing the loss of N-NO3<sup>-</sup> from washing and can increase crop yields. Therefore it is important to apply zeolite with NPK so that nutrient leaching from NPK fertilizers can be minimized, so that nutrient availability increases. [15] also added that the application of zeolite can increase the efficiency of fertilization, furthermore [16] demonstrated the ability of zeolite to slow nutrient availability (slow release) so that it can provide nutrients throughout the life of the plant in accordance with the time or when the element required.

The zeolite influence on the soil's chemicals was not significant because the soil also had a high CEC as well. Subsequent effects were seen in the application of 200 kg ha<sup>-1</sup> of zeolite, which generally reduced the uptake of N, P, and K nutrients in maize plants at 54 DAP. The impact of the high nutrient uptake then also has a good effect on the growth of plant height and the leaf area index of maize (Table 4, Fig. 1). The pattern remained the same if given 200 kg ha<sup>-1</sup> NPK, there is a decrease in plant height and LAI. Plant nutrients that had been absorbed from fertilizers did not have a different effect if fertilizer was given a little or a lot. The same thing was also evidenced by [17,18] demonstrated that plant height was largely determined by genetics or the variety of the plant, so if only 1 variety is planted, it will result in plants that grow normally will display plant heights that vary but were not significant.

Maize leaf area index (LAI) ranges from 1.718 -2.805, maize LAI caused by Zeolite and has no significant effect (Fig. 1). The greater the LAI value indicates the more optimal the plant is in carrying out photosynthesis. According to [19] the LAI is determined not only by spacing but also by the variety of maize plants. The results of his research in determining LAI on maize varieties Bisi-2 and Pioneer-21, obtained maize LAI ranging from 0.17 to 0.40. Furthermore [20] demonstrated that the LAI of maize from 1.4-2.25 at 45-60 DAP. Likewise [21] have demonstrated that the LAI of the Sukmaraga variety ranges from 1.04-2.89, due to the application of manure 0-10 tonnes ha-1. The increased leaf area will increase the amount of chlorophyll where photosynthesis is carried out to produce assimilate which are then sent to the female flower parts, namely the cobs for the formation of the cobs and seeds. [22] demonstrated that if a lot of assimilate is formed, the cob will be completely filled with seeds and the seeds are fully formed. The resulting maize kernels are a collection of carbohydrates, proteins, fats, and sugars derived from assimilating produced during photosynthesis.

Photosynthesis will take place well if maize leaves get optimal nitrogen, because the element N besides forming leaf chlorophyll also adds to plant cell tissue, whether leaf cells, stems, cobs, or seeds. As explained by [23] that nitrogen has the main function as a synthetic material for chlorophyll, protein, and amino acids. Therefore the element Nitrogen is needed in large enough quantities, especially when the growth enters the vegetative phase.

The NPK fertilization and zeolite application significantly increased the weight of 100 maize

kernels and vield of maize (Table 5, Fig. 2). However, there is an indication that the weight of 100 maize kernels is higher if the plants receive an application of 200 kg ha-1 NPK and 100 kg ha-1 Zeolite, compared to other doses of NPK and Zeolite. The weight of 100 maize kernels is also an indicator of obtaining the weight of dry husks in a certain unit area. If the weight of 100 seeds is high, of course, it will increase the dryshelled weight in a certain unit area. The fully formed weight of maize is due to sufficient assimilation stored in the seeds resulting in a higher seed weight in every 100 seeds. Several other studies, [24] also proved that the weight range of shelled 100 maize kernels ranged from 20.05 - 24.56 g with this type of purple maize. A different matter was reported by [25] that who obtained a higher weight of 100 maize kernels ranging from 25.43-28.00 g, so he was able to produce high dry shells also reaching 7.79 tonnes ha-1. The same thing has also been proven by [26] those who obtained a high weight of 100 maize kernels and also in the same treatment produced the highest dry shell weight per hectare as well.

The highest maize yield reached 5.44 tonnes ha<sup>-1</sup> from the application of 200 kg ha<sup>-1</sup> NPK followed by 100 kg ha<sup>-1</sup> Zeolite. The graphical pattern of increasing dry-shelled maize yields presented in Fig; 2. This result is still low compared to the average maize yield in West Sumatra which reached 6.8 tonnes ha-1 [27] and the average in Southern Solok reached 6.11 tonnes ha-1 [28]. However, when compared with the yield potential of this pioneer maize which is classified as superior, the yield is still relatively low, because the potential yield of this maize can reach 13.40 tonnes ha-1 [29]. The results obtained from this study only reached 89.03% of the yield potential in Southern Solok. From these data, it can be explained that if there is only 100 kg ha-1 of zeolite available, then it is recommended to apply only 200 kg ha-1 of NPK because if NPK fertilizer is increased there will be a decrease in the dry maize weight.

### **5. CONCLUSION**

Giving 100 kg ha<sup>-1</sup> NPK fertilizer was able to provide optimal NPK nutrient uptake, plant height and LAI at 54 DAP. The combination of 100 kg ha<sup>-1</sup> zeolite and 200 kg ha<sup>-1</sup> NPK provided optimal yields of dry shelled maize reaching 5.44 tonnes ha<sup>-1</sup>.

### ACKNOWLEDGEMENTS

Thanks are conveyed to the Dean of Agriculture faculty who has funded this activity through routine research funds and to the team in Agrotechnology Magister who provided field and laboratory facilities so that this research activity can be carried out smoothly.

# **COMPETING INTERESTS**

Authors have declared that no competing interests exist.

# REFERENCES

 Regional Government of Southern Solok Regency. Profile of South Solok Regency. Mid-Term Investment Program Plan (RPIJM) for Human Settlement Sector, South Solok Regency, Year 2016-2020; 2018.

> Available:https://sippa.ciptakarya. pu.go.id/sippa\_online/ws\_file/dokumen/rpi2 jm/docrpijm\_f897e40407\_bab%20ii02. %20

bab%20ii%20profil%20kabupaten%20solo k%20selatan.pdf

- Krisman JL. Evaluation of Land Fertility in Nagari Lubuk Lagi Aling Selatan, District of Sangir, Batang Hari, South Solok Regency (Doctoral dissertation, Andalas University).Andalas University; 2022.
- BPS Solok Selatan, Southern Solok in Figures; 2021,2022. Available:https://solokselatan kab.bps.go.id/
- 4. Khaira Z, Huda N. Analysis of the Potential of the Agricultural Sector in South Solok Regency. In Development Economics Study Program, Bung Hatta University; 2022.

Available:https://ejurnal.bunghatta.ac.id /index.php /JFEK/article/view/21580

- Szerement J, Szatanik-Kloc A, Jarosz R, Bajda T, Mierzwa-Hersztek M. Contemporary applications of natural and synthetic zeolites from fly ash in agriculture and environmental protection. Journal of Cleaner Production. 2021;311:127461.
- Cataldo E, Salvi L, Paoli F, Fucile M, Masciandaro G, Manzi D, et al. Application of zeolites in agriculture and other potential uses: A review. Agronomy, 2021;11(8):1– 14.

Available:https://doi.org/10.3390/agronomy 11081547

- Agrozine. Get to Know the Types of Pioneer Hybrid Corn Seeds, What Are They?; 2020. Available:https://agrozine.id/mengenaljenis-jenis-benih-jagung-hibrida-pioneerapa-saja/
- Susilawati M. Experimental Design Teaching Materials. Department of Mathematics, Faculty of Mathematics and Natural Sciences, Udayana University. 2015;141 hal.
- Agus F. Chemical Analysis of Soil, Plants, Water and Fertilizers (B. H. Prasetyo (ed.); 1st ed.). Balai Penelitian Tanah Badan Penelitian dan Pengembangan Pertanian Departemen Pertanian; 2009.
- Eviati, Sulaeman. Chemical Analysis of Soil, Plants, Water and Fertilizers (B. H. . Prasetiyono & D. Santoso (eds.); 2nd ed.). Balai Penelitian Tanah, Bogor; 2009. Available:http://balittanah. litbang.pertanian.go.id/ind/dokumentasi/bu ku/juknis kimia edisi 2/juknis\_kimia2.pdf
- Jamilah J, Haryoko W, Akriweldi W. Response of Black Madras Purple Rice to Pruning and Application of Unitas Super Liquid Organic Fertilizer. Planta Tropika: Journal of Agro Science. 2019;7(1):26–32. Available:https://doi.org/10.18196/pt. 2019.090.26-32
- Jamilah, Yasman A, Resigia E, Ernita M. Effects of Biochar and Chromolaena odorata Liquid Fertilizer Enriched with Sodium Bicarbonate on Soil and Muskmelon (*Cucumis melo* L.). Planta Tropika. 2020;8(1):7–14. Available:https://doi.org/10. 18196/pt.2020.108.7-14
- Ardha IGN, Soenara T, Suhendi T, Ariyanto Y, Amini S, Putranto ST, Fax T. Zeolite application techniques in agriculture as a soil enhancer. In N. Arda & Pramusanto (Eds.), Prosiding Semnas Zeolit VI. Ikatan Zeolit Indonesia. 2009;4:85–93.
- 14. Taheri-Soudejani Heidarpour M. Η, Shariatmadari Shayannejad Η. Μ, Kazemian H, Μ. Afyuni Composts Containing Natural and Mg-Modified Zeolite: The Effect on Nitrate Leaching, Drainage Water, and Yield. Clean - Soil, Air, Water. 2019;47(8):1-9. Available:https://doi.org/10.1002/clen.2018 00257
- 15. Akbari H, Modarres-Sanavy SAM, Heidarzadeh A. Fertilizer systems deployment and zeolite application on nutrients status and nitrogen use

efficiency. Journal of Plant Nutrition. 2021; 44(2):196–212. Available:https://doi.org/10.1080/ 01904167.2020.1806299

- Soltys LM, Mironyuk IF, Tatarchuk TR, Tsinurchyn VI. Zeolite-based Composites as Slow Release Fertilizers (Review). Physics and Chemistry of Solid State. 2020;21(1):89–104. Available:https://doi.org/10.15330/pcss.21. 1.89-104
- Wahyudin A, Ruminta R, Bachtiar DC. Effect of different spacing at various doses of organic fertilizer on growth and yield of hybrid corn P-12 di Jatinangor. Kultivasi. 2014;14(1):1–8. Available:https://doi.org/10.24198/kltv.v14i 1.12097
- Kartana SN. The Effect of Bio-Trent and SP-36 Fertilizers on the Growth and Yield of Corn (*Zea mays* L) in Red Yellow Podzolic Soil. Piper. 2018;14(26). Available:https://doi.org/10.51826/piper.v1 4i26.127
- Desyanto E, Susetyo BH. Effect of plant spacing on forage growth and fruit yield of maize (*Zea mays* L.) on bisi and pioneer varieties on marginal land. Agro Upy. 2014;5(2):1–17.
- 20. Nurcahya AO, Herlina N, Guritno B. The Effect of various organic manure and time application on growth and yield of sweet Corn (*Zea mays* saccharata Sturt). Junral Produksi Tanaman, 2017;5(9):1476–1482.
- Ishak SY, Bahua MI, Limonu M. The Effect of Chicken Manure Organic Fertilizer on the Growth of Corn Plants (*Zea mays* L.) in Dulomo Utara, Gorontalo City. Journal of Applied Testing Technology. 2018;2(1): 210–218.
- 22. Izzah A, Faturrahman Jeki. Growth Analysis of Purple Corn (*Zea mays* L.)

Against Salinity Stress in the Vegetative Phase. Agrotekbis. 2022;10(2):307–313.

- Pandey P, Bhambri MC. Growth response of maize to different crop arrangements and nutrient managements under maize (*Zea mays* L.) and soybean (*Glycine max* L.) intercropping system. Plant Archives. 2017;17(2):967–972.
- 24. Pamandungan Y, Ogie TB. Growth Responses and yields of purple corn based on seed Source Locations on the Cob. Eugenia. 2017;23(2):87–93. Available:https://doi.org/10.35791/eug.23.2 .2017.16781
- Wahyudin A, Ruminta R, Bachtiar DC. Effect of different spacing at various doses of organic fertilizer on growth and yield of hybrid corn P-12 di Jatinangor. Kultivasi. 2014;14(1):1–8. Available:https://doi.org/10.24198/kltv.v14i 1.12097
- Dani U, Asminah M, Permadi K, Karyati Y, Selviyana N. Effect of Combination of Biofertilizer Formulation and Planting Spacing on Growth and Yield of Corn Plants (*Zea mays* L.) Kultivar Pioneer 21. Journal of Agricultural and Animal Husbandry Sciences. 2014;2(1):1–12.
- 27. Badan Pusat Statistik West Sumatra in Figures; 2022,2023. Available:https://www.bps.go.id/publication /2023/02/28/18018f9896f09f03580a614b/st atistik-indonesia-2023.html
- Sumbar.antaranews.com. South Solok Corn Production 8,100 tons. West Sumatra News Kini; 2016. Available:https://sumbar.antaranews.com/b erita/167156/produksi-jagung-solokselatan-8100-ton
   Corteva. P-32, Singa; 2023.
- Corteva. P-32, Singa; 2023. Available:https://www.corteva.id/solusibenih-hibrida-dan-pengendalian-hamagulma-penyakit/P32-Singa.html

© 2023 Affendi et al.; This is an Open Access article distributed under the terms of the Creative Commons Attribution License (http://creativecommons.org/licenses/by/4.0), which permits unrestricted use, distribution, and reproduction in any medium, provided the original work is properly cited.

Peer-review history: The peer review history for this paper can be accessed here: https://www.sdiarticle5.com/review-history/105343