



SCIENCEDOMAIN international www.sciencedomain.org

Improvement of Wheat Grain Zinc and Zinc Daily Intake by Biofortification with Zinc

Ifra Saleem^{1*}, Shahid Javid¹, Shabana Ehsan¹, Abid Niaz¹, Fatima Bibi¹ and Zahid Ashfaq Ahmed¹

¹Soil Chemistry Section, Institute of Soil Chemistry and Environmental Sciences (ISCES), Ayub Agricultural Research Institute (AARI), Faisalabad, Pakistan.

Authors' contributions

This work was carried out in collaboration between all authors. Author IS conducted the experiment in the field, performed all the analysis and write the first draft of the article. Author SJ planned the work and review the article. Author SE helped in all field and laboratory work. Authors AN and FB managed the literature searches. Author ZAA supervised all the experimental work in the field and laboratory analysis of the study. All authors read and approved the final manuscript.

Article Information

DOI: 10.9734/IJPSS/2015/19739 <u>Editor(s):</u> (1) Radim Vacha, Deputy Director of Research and Development, Research Institute for Soil and Water Conservation, Czech Republic. (2) Fatemeh Nejatzadeh, Department of Horticulture, Faculty of Agriculture, Khoy Branch, Islamic Azad University, Iran. (2) Fatemeh Nejatzadeh, Department of Horticulture, Faculty of Agriculture, Khoy Branch, Islamic Azad University, Iran. (2) Fatemeh Nejatzadeh, Department of Horticulture, Faculty of Agriculture, Khoy Branch, Islamic Azad University, Iran. (2) Anonymous, National Open University of Nigeria, Nigeria. (3) Klára Kosová, Crop research Institute, Prague, Czech Republic. Complete Peer review History: <u>http://sciencedomain.org/review-history/11622</u>

> Received 25th June 2015 Accepted 6th September 2015 Published 29th September 2015

Original Research Article

ABSTRACT

Billions of people all over the world are being affected by zinc deficiency that causes stunted growth and poorly developed immune system. The approach to enrich the grains of food crops with nutrients is biofortification. To overcome the human zinc deficiency, improving wheat grain in zinc status by fertilization is an effective tool and main objective of the work. The wheat grain should have 40-60 mg kg⁻¹ zinc to meet up the recommended dietary allowance (RDA) of zinc. A field experiment was conducted on wheat crop to increase the zinc concentration in its grain. Three levels of zinc were applied 2.5, 5.0 and 7.5 kg ha⁻¹ as soil application at the time of sowing using ZnSO₄ as a source and foliar spray of 0.1% Zn solution was applied at booting and grain filling stage. A control plot was also kept where no zinc fertilization was done to the wheat. The wheat crop gave maximum grain yield (4.62 t ha⁻¹) where Zn was applied as 7.5 kg ha⁻¹ as soil application



^{*}Corresponding author: E-mail: ifra_saleem@yahoo.com;

than the treatment where no Zn supplementation was done (4.23 kg ha⁻¹). The grain analysis indicates that zinc concentration improved significantly where zinc was applied as compared to control (no Zn) plots. It increased in wheat grain up to 39.80 mg kg⁻¹ in treatment where Zn was applied as foliar spray of 0.1% zinc solution as compared to NPK treatment (21.5 mg kg⁻¹). This increase was 84.8% more than control where no zinc supplementation was done. It is concluded from this study that Zn may be applied to wheat not only to increase the yield but also to improve the grain quality. The daily intake of Zn increased up to 14.3 mg day⁻¹ by consuming the bio-fortified wheat which is near to the recommended daily intake of Zn for an adult person.

Keywords: Biofortification; grain quality; recommended dietary allowance; wheat; zinc enrichment.

1. INTRODUCTION

Zinc is a micronutrient which is deficient in crops as well as in human beings [1,2]. The Asian population (60-70%) is at the greatest risk of their health due to low feeding of Zinc. The health of humans all over the world is worsening due to low representation of micro- nutrients in diet. The children below the age of five and woman are facing this undernourishment severely [3]. This is a worldwide challenge as half of the population is under the influence of this malnutrition due to micronutrients [4]. Zinc is responsible for immune system development, increasing the learning ability and for proper gene expression in the progeny. Many health complication, DNA damage, cancer development and improper physical health may occur due to less intake of Zn [1,5,6]. The developing countries people have minimum diversification in their food and rely on cereal crop to fulfill their dietary needs [7,8,5]. The developing countries are facing more Zn deficiencies as their major food is cereal grains which have genetically low potential of Zn bioavailability and also low in zinc concentration [9].

Among the three major cereal crop (wheat, rice and maize), wheat is the one that not only is the dietary source but also cover the protein and micronutrients requirements of developing countries population [10]. For the population living in the rural areas of the developing countries wheat is responsible for the daily caloric intake up to 70%. In the developing world the main source of Zn is also wheat [8].

Recommended dietary allowance (RDA) of Zn for the adults is about 15mg day⁻¹ [11]. To meet this allowance, wheat grains should contain 40-60 mg kg⁻¹ Zn. The wheat grown on soils with low content of Zn will produce grain containing between 5-12 mg kg⁻¹ [12,13]. The deficiency of Zn in plants is not due to low amount of total Zinc in soil but its solubility and availability to plants is a major factor [8].

Nowadays the requirement is the high wheat yield together with high Zn content in wheat grain [14]. Agronomic bio-fortification that is the application of Zn as a fertilizer is a solution to increase the Zn concentration in wheat grains [9]. This study was planned with the objective to improve the Zinc content of wheat grains through soil and foliar fertilizer application and ultimately to prevent the Zn- deficiency hazards in humans.

2. MATERIALS AND METHODS

The study was conducted at the research area of Institute of Soil Chemistry and Environmental Sciences, Ayub Agricultural Research Institute, Faisalabad, Pakistan. The wheat was sown in November 2012 and harvested in April 2013 to evaluate the response of Zn application towards the wheat grain Zn concentration.

The experiment was arranged using statistical design Randomized complete block, with three replications and a plot size of 5 m × 7 m. Recommended doses of Nitrogen, Phosphorus and Potassium by Agriculture Department in Government of Punjab, Pakistan for wheat crop were applied to all the experimental plots (120 kg ha⁻¹ N, 90 kg ha⁻¹ P₂O₅ and 60 kg ha⁻¹ K₂O). On the wheat crop following treatments were applied.

- i. No zinc
- ii. 2.5 kg ha⁻¹ of Zn (soil application)
- iii. 5.0 kg ha⁻¹ of Zn (soil application)
- iv. 7.5 kg ha⁻¹ of Zn (soil application)
- v. foliar spray of 0.1% Zn solution

The sources of fertilizers used were urea, super phosphate (SSP), potassium sulphate (SOP) and

Soil depth (cm)	рН _s	EC _e (dSm ⁻¹)	O.M (%)	Available P (mg kg ⁻¹)	Extractable K (mg kg ⁻¹)	DTPA Zn (mg kg ⁻¹)	Textural class
0-15	8.18	1.73	0.86	8.16	220	0.95	Sandy clay loam
15-30	8.04	1.36	0.66	7.43	190	0.84	Sandy clay loam

Table 1. Fertility status of field used for study

ZnSO₄. All the phosphorus and potassium and $\frac{1}{2}$ nitrogen was applied at the time of sowing and $\frac{1}{2}$ N at first irrigation. All the treatments of Zn in soil were applied at the sowing. The foliar Zn application was done to the respective plots according to the treatment plan at booting and grain filling stage. All the recommended management practices (hoeing, pesticide and herbicides application when needed) for the wheat crop were performed throughout the growing season. At maturity, the yield data of complete plot was taken and converted into internationally used unit i.e. tons per hectare (t ha⁻¹).

2.1 Soil Sampling and Analysis

Composite soil samples were collected from two depths (0-15 and 15-30 cm) and analyzed for fertility status before fertilizer application and sowing of wheat crop. The soil pH was measured in saturated paste in H_2O and electrical conductivity (EC) from the soil extract [15]. Soil organic matter was determined using method described by [16]. Available phosphorus was determined by Olsen's method [17] and for potassium soil extraction was made with Ammonium acetate using [18] method. The soil zinc status was determined using DTPA extraction [19]. The pre-sowing soil analysis data of the field is given in above Table 1.

The soil analysis showed that the soil texture was sandy clay loam with pH 8.18. The field was free from salinity and sodicity problem. The organic matter content was low in soil. The soil was moderate in phosphorus and adequate in available potassium [20]. The results showed that field used for this study was deficient in DTPA Extractable Zn [21].

2.2 Plant Sampling and Analysis

Wheat was harvested at maturity for yield data, and samples of grain were collected for Zn analysis. The grain samples were dried at 70°C till constant weight in an air circulation oven and ground in a Wiley micro mill. The dried ground material (0.5 g) was digested in a mixture of sulphuric acid, nitric acid and perchloric acid [22]. The digested samples were run on Atomic Absorption Spectrophotometer (Shemadzu 7000) for zinc determination. A graded series of standards (ranging from 0.5-2.0 mg kg⁻¹) of Zn were prepared and Zn value was computed. The uptake of Zn; and daily dietary intake value of Zn by the use of fortified wheat was also calculated by using formula:

Daily dietary intake = [Zn in wheat (mg) × Total daily wheat intake (kg)] × 100

2.3 Data Analyses

Statistical analysis of data in this experiment was performed using Analysis of Variance (ANOVA) using the computerized system Statistix® 8.1. Difference among the treatment means were compared using least significant difference at 5% probability level [23].

3. RESULTS AND DISCUSSION

3.1 Wheat Grain Yield

The yield of wheat grain is presented in Fig. 1. The results showed that grain yield increased by application of zinc sulphate as zinc fertilizer over the no Zn treatment. The Zn application of 7.5 kg ha⁻¹gave maximum grain yield (4.62 t ha⁻¹) followed by the 5.0 kg ha⁻¹ Zn application (4.54 t ha⁻¹). However both treatments had a non significance differences were remained nonsignificant with each another. The grain yield data showed that the effect of Zn application was leveled off after 5.0 kg ha⁻¹ Zn application. It was further noted that soil application of 2.5 kg ha⁻¹ was remained at par with two sprays of 0.1 % Zn. The minimum grain yield of 3.93 t ha⁻¹ was recorded where no zinc fertilizer was applied. [14] showed similar results that by applying Zn there was significant increase in grain yield. The increase in grain yield might be related to higher DTPA-Zn levels in soils that probably reduce the photo-oxidative damage in leaves [24].

3.2 Zinc Concentration and Uptake in Wheat Grain

The wheat grain at harvesting was collected to monitor the zinc concentration and uptake. The results are presented in Fig. 2. The results revealed that Zn content in grains increased significantly according to levels of Zn application in soil. The control treatment, i.e. no Zn application had lower Zn content in grain. The treatment receiving foliar spray of 0.1% Zn showed maximum increase in Zn grain content (39.8 mg kg⁻¹). This increase in grain Zn was 84.8 % over the control (no Zn application). Many studies by [25,26] on wheat crop indicated that movement of Zn from vegetative parts to the grains presents developina the phloem involvement in Zn transport. [27] reported that foliar applied Zn showed considerably swift movement in wheat. [28] reported that in field situations the Zn content in grain increased up to many folds with the application of Zn fertilizers. It was reported that there is significant increase in Zn content of wheat grain and also in its yield by

Saleem et al.; IJPSS, 8(5): 1-6, 2015; Article no.IJPSS.19739

applying Zn fertilizers or Zn coated fertilizers to the soil [29].

Similarly, in case of uptake, the foliar application of 0.1% zinc gave maximum zinc uptake by wheat grain. Due to alkaline nature of soil there is inhibition in absorption of Zn^{+2} as well as other alkaline earth cations by plants [30]. It is doable to supply adequate Zn to the wheat crop by foliar application [27].

3.3 Daily Dietary Intake of Zinc from the Fortified Wheat

The data regarding daily Zinc intake from the wheat flour is given in Table 2. The average national diet of Pakistani adult includes almost 360 g of whole wheat flour [31] that contributes

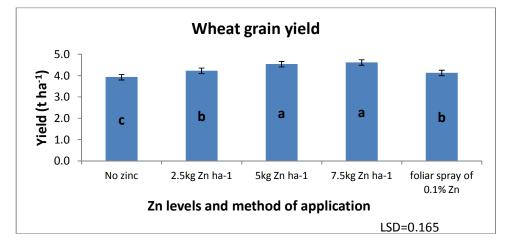
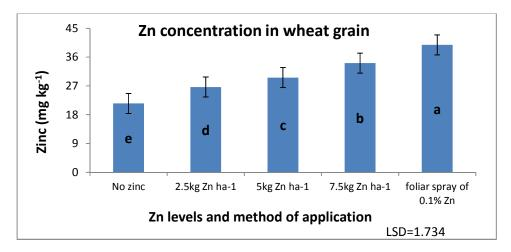
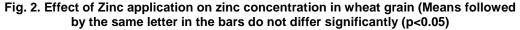


Fig. 1. Effect of Zinc application on grain yield of wheat (Means followed by the same letter in the bars do not differ significantly (p<0.05))





Rate of Zn application (kg ha ⁻¹)	No Zinc	2.5	5.0	7.5	Foliar spray of 0.1% Zn
Zinc in whole wheat grain (mg kg ⁻¹)	21.1	26.7	30.6	34.2	39.8
Daily Dietary Intake of Zinc (mg day ⁻¹)	7.0	9.3	10.3	11.9	14.3

Table 2. Daily dietary intake of zinc from the fortified wheat

more than 70% of the daily caloric intake. The average concentration of zinc in traditionally grown wheat where there is no Zn application is 21.5 mg kg⁻¹. This showed that an adult taking 360 g wheat flour intake only 7.0 mg Zn day which is less than half of the RDA (15 mg Zn day⁻¹) for an adult by [32]. As the wheat crop is biofortified by adding zinc fertilizer, the daily intake of Zn day¹ increases by taking the same amount of wheat flour. The treatment where zinc was applied as foliar spray of 0.1% the zinc concentration increases up to 39.8 mg kg⁻¹ and resulted in the increase of daily Zn intake up to 14.3 mg day⁻¹ which is very near to recommended daily need of an adult person $(15 \text{ mg day}^{-1}).$

4. CONCLUSION

Zn fertilization not only increases the grain yield but also improved the grain quality. The maximum increase in Zn content was recorded by foliar application of 0.1% Zn solution at booting and grain filling stage. By using the Znbiofortified wheat, the daily dietary intake of Zn will be increased and health of people will be improved.

COMPETING INTERESTS

Authors have declared that no competing interests exist.

REFERENCES

- 1. Hotz C, Brown KH. Assessment of the risk of zinc deficiency in populations and options for its control. Food Nutr Bull. 2004;25:94–204.
- Welch RM, Graham RD. Breeding for micronutrients in staple food crops from a human nutrition perspective. J. Exp Bot. 2004;55:353–364.
- Bouis HE. Micronutrient fortification of plants through plant breeding: Can it improve nutrition in man at low cost? Proc. Nutr. Soc. 2003;62:403-411.
- 4. Rana A, Joshi M, Prasanna R, Shivay YS, Nain L. Biofortification of wheat through

inoculation of plant growth promoting rhizobacteria and cyanobacteria. Europ. J. of Soil Biol. 2012;50:118-126.

- Gibson RS. Zinc: The missing link in combating micronutrient malnutrition in developing countries. Proc Nutr Soc. 2006; 65:51–60.
- Prasad AS. Zinc: Mechanisms of host defense. J. Plant & Nutr. 2007;137:1345– 1349.
- Bouis H. Enrichment of food staples through plant breeding: A new strategy for fighting micronutrient malnutrition. Nutr Rev. 1996;54:131–137.
- Cakmak I. Enrichment of cereal grains with zinc: agronomic or genetic biofortification? Plant Soil. 2008;302:1–17.
- Cakmak I, Pfeiffer WH, McClafferty B. Biofortification of durum wheat with zinc and iron. Cereal Chemistry. 2010;87:10– 20.
- 10. Shewry PR. Wheat. J. Exp Bot. 2009; 60:1537–1553.
- National Research Council Recommended Dietary Allowances. Subcommittee on the Tenth Edition of the RDAs Food and Nutrition Board, Commission on Life Sciences10th ed. National Academy Press, Washington, DC; 1989.
- 12. Erdal I, Yilmaz A, Taban S, Eker S, Cakmak I. Phytic acid and phosphorus concentrations in seeds of wheat cultivars grown with and without zinc fertilization. J Plant Nutr. 2002;25:113–127.
- Kalayci M, Torun B, Eker S, Aydin M, Ozturk L, Cakmak I. Grain yield, zinc efficiency and zinc concentration of wheat cultivars grown in a zinc-deficient calcareous soil in field and greenhouse. Field Crops Res. 1999;63:87–98.
- Zou CQ, Zhang YQ, Rashid A, Ram H, Savasli E, Arisoy RZ, Monasterio IQ, Simunji S, Wang ZH, Sohu V, Hassan M, Kaya Y, Lungu Q, Mujahid MY, Joshi AK, Zelenskiy Y, Zhang FS, Cakmak I. Biofortification of wheat with zinc through zinc fertilization in seven countries. Plant and Soil. 2012;361:119-130.
- 15. Mclean EO. Soil pH and lime requirement. *In*: Methods of Soil Analysis part 2:

Chemical and microbiological properties. Page AL, Miller RH, Keeney DR, (2nd eds.). Amer. Soc. of Agron. 9. Madison, WI, USA. 1989;199-209.

- Rayan J, Estefan G, Rashid A. Soil and Plant Analysis Laboratory Manual. 2nd Ed. International center of Agricultural Research in Dry Areas, Alleppo, Syria; 2001.
- Rowell DL. Soil Science. Methods and Application. Longman Scientific & Technical, UK; 1994.
- Sheldrich BH, Wang C. Particle size distribution. In: Soil sampling and methods of analysis, (ed M.R. carter), 1993;499-511. Canada.
- 19. Lindsay WL, Norvell WA. Development of a DTPA soil test for zinc, iron, manganese and copper. Soil Sci. Soc. Am. J. 1978;42: 421-428.
- 20. Soil and plant Analysis Council. Handbook on references methods for soil analysis, Athens, GA, USA; 1992.
- Ludwick AE. Western Fertilizer handbook, 8th ed. Soil Improvement Committee, California Fertilizer Association. Interstate Publ., Daanville, IL, USA; 1995.
- Rashid A. Mapping zinc fertility of soils using indicator plants and soils analysis. PhD Dissertation, University of Hawaii, HI, USA; 1986.
- Steel RGD, Torrie JH, Dickey DA. Principles and Procedures of Statistics: A Biometrical Approach, 3rd Ed. McGraw Hill Co. New York, USA; 1997.
- 24. Bagci SA, Ekiz H, Yilmaz A, Cakmak I. Effects of zinc deficiency and drought on grain yield of field-grown wheat cultivars in

Central Anatolia. J Agron Crop Sci. 2007; 193:198–206.

- 25. Pearson JN, Rengel Z, Jenner CF, Graham RD. Transport of zinc and manganese to developing wheat grains. Physiologia Plantarum. 1995;95:449-455.
- 26. Pearson JN, Rengel Z, Jenner CF, Graham RD. Manipulation of xylem transport a ects Zn and Mn transport into developing wheat grains of cultured ears. Physiologia Plantarum. 1996;98:229±234.
- Haslett BS, Reid RJ, Rengel Z. Zinc mobility in wheat: Uptake and distribution of zinc applied to leaves or roots. Annals of Botany. 2001;87:379-386.
- Yilmaz A, Ekiz H, Torun B, Gultekin I, Karanlik S, Bagci SA, Cakmak I. Effect of different zinc application methods on grain yield and zinc concentration in wheat cultivars grown on zinc deficient calcareous soils. J. Plant Nutr. 1997; 20:461-471.
- 29. Shivay YS, Prasad R, Rahal A. Relative efficiency of zinc oxide and zinc sulphate enriched urea for spring wheat. Nutrient Cycling in Agroecosystems. 2008;82:259-264.
- 30. Chaudhry FM, Loneragon JF. Zinc absorption by wheat seedlings and the nature of its inhibition by alkaline earth cations. J. Exp. Bot. 1972;23:552-560.
- Khan MA, Eggum BO. The nutritive value of Pakistani diets. J. Sci. Fd. Agric. 1978; 23:1023-1029.
- 32. Dietary Allowances for Americans, Dept of Health and Human Services and US Dept of Agriculture, Maryland, USA, 5th edn; 2005.

© 2015 Saleem et al.; This is an Open Access article distributed under the terms of the Creative Commons Attribution License (http://creativecommons.org/licenses/by/4.0), which permits unrestricted use, distribution, and reproduction in any medium, provided the original work is properly cited.

Peer-review history: The peer review history for this paper can be accessed here: http://sciencedomain.org/review-history/11622